Module 11

Advanced Features:

Import/Export Integrated System Components



Overview



Overview

- An integrated system is mainly composed of:
 - Assets
 - Status Tables containing the different asset states.
 - Command Tables that have the different system commands.
 - Camera Callups
- A project can have multiple integrated systems working together,
 which results in an abundance of assets and status/command tables.
 - This can make configuring the data longer and cumbersome.
- The **Import** and **Export** function allows users to edit these different components via a .csv file in order to apply mass changes.

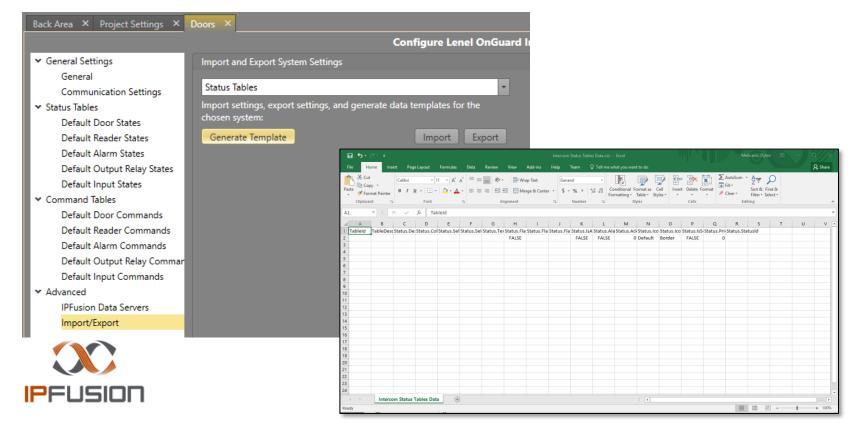


Generating Import Templates



Generating Import Templates

- Select the Generate Template button to create a data entry template for the component.
- This creates a blank template where you can input all the data from scratch.

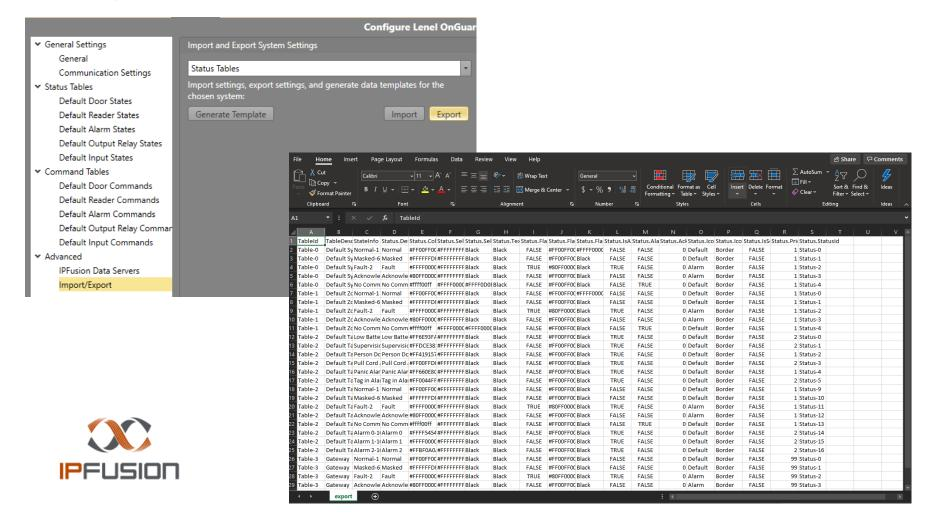


Import and Export Components



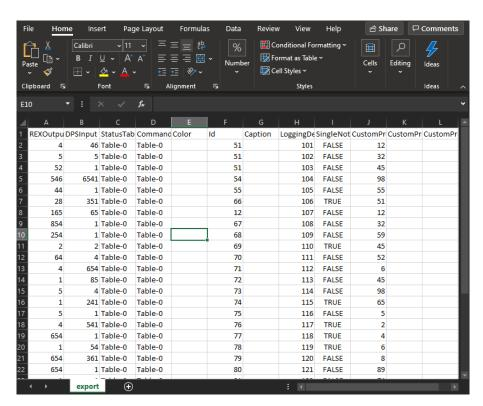
Export Components

• Users can also export their current integrated system configurations into a .csv file.

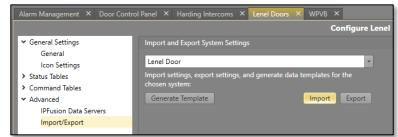


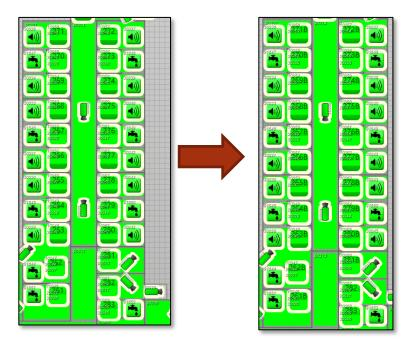
Import Components

 After editing any of the data, users can import the .csv file so that the changes can be reflected in the project.









Module 11 Complete

